MailUp Group

Sector: Marketing Technology

(Business) Lights and (covid) shadows

MailUp Group is a leading cloud-based marketing technology provider offering its solutions to several thousand customers worldwide, with a consolidated expertise on small to medium-sized enterprises.

Gross sales +2.4% y/y in 4Q20, +7.7% y/y in FY20

MailUp Group preliminary unaudited 4Q gross sales at €17mn are substantially flat YoY (+2.4% YoY), in line with our estimates but negatively impacted by second-wave pandemic effects. At the same time, it is worthy to note that this gross sales figure implies a new all-time high for the company.

Bee and Acumbamail the best performing business units

The best performance was marked by **BEE** (€1.2mn, +35.5% y/y) thanks to increased customer base and revenue per client on BEEPro component, only partially offset by BEEPlugin's sales cycle slowdown.

A similarly strong performance was achieved by **Acumbamail** (ε 0.5mn, +29.4% y/y), with Sales growth fuelled by self-provisioning sales of services, i.e. without a physical interaction in the sales process.

Agile Telecom as well recorded an increase, (€10.3mn, +3.7% y/y), even if much lower than the double digit one one we were used to, due to the massive stop of drive-to-store marketing text messages, in direct correlation with the fall in consumptions at both domestic and international level.

On the contrary, **MailUp business unit** recorded a decrease (\pounds 4.2mn, - 7.2% y/y) driven by lower appetite for investments from domestic clients in fashion, events, travel & hospitality verticals.

Last but not least, it was **Datatrics** to report the worst performance (\bigcirc 0.7mn -8.5% YoY), negatively impacted by the necessary postponement of "in person" marketing and sales activities, and by the higher churn rate of expired subscriptions especially in the travel & hospitality industries.

Business model fine tuning already under deployment

Several fine tuning actions are already under deployment, with the aim to further strengthen the business model and go-to-market approach. We expect these actions to become visible already as of 2Q21.

2020-22 estimates and VT Fair Value unchanged

Given the poor visibility on short-term outlook and waiting for incoming next data point, i.e. the approval of full-year FY20 report (March 23^{rd}), we confirm both 2020E-22E estimates and \bigcirc 5.65 fair value per share.



Marco Greco	
+39 02 80886654	
marco.greco@value-track.com	
Pietro Nargi	
pietro.nargi@value-track.com	

Fair Value (€)	5.65
Market Price (€)	4.62
Market Cap. (€m)	68.8

KEY FINANCIALS (€m)	2019A	2020E	2021E
TOTAL REVENUES	60.8	66.9	78.2
EBITDA	4.8	5.0	6.7
EBIT	1.8	1.6	3.0
NET PROFIT	1.2	1.0	2.1
NET PROFIT ADJ.	1.8	1.0	2.1
EQUITY	17.0	18.0	20.1
NET FINANCIAL POS.	2.4	4.1	7.6
EPS ADJ. (€)	0.12	0.07	0.14
Source: MailUp Group (histo	orical figures	s),	

Value Track (2020E-21E estimates)

RATIOS & MULTIPLES	2019A	2020E	2021E
EBITDA MARGIN (%) (*)	8.1	7.6	8.6
EBIT MARGIN (%) (*)	3.1	2.4	3.9
NET DEBT / EBITDA (x)	nm	nm	nm
NET DEBT / EQUITY (%)	nm	nm	nm
EV/SALES (x)	1.1	1.0	0.8
EV/EBITDA (x)	13.0	13.1	9.4
EV/EBIT (x).	33.8	nm	20.6
P/E ADJ. (x)	36.1	nm	33.9

Source: MailUp Group (2019A), Value Track (2020E-21E estimates) (*) As % of Revenues from Sales

STOCK DATA	
FAIR VALUE (€)	5.65
MARKET PRICE (€)	4.62
SHS. OUT. (m)	15.0
MARKET CAP. (€m)	68.8
FREE FLOAT (%)	36.6
AVG20D VOL. (#)	27,053
RIC / BBG	MAIL.MI / MAIL IM
52 WK RANGE	3.79-5.68

Source: Stock Market Data

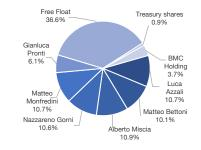


Business Description

MailUp Group is a leading cloud based digital marketing technology hub currently offering its solutions to several thousand customers worldwide, with a consolidated expertise on small to medium-sized enterprises.

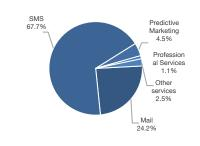
In greater detail, MailUp Group is involved in the provisioning of email marketing services, delivery of mobile text messages (for both transactional and marketing purposes), email editing support, Predictive Marketing CDP and professional services to business clients.

Shareholders Structure



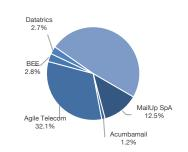
Source: MailUp SpA

1H20 Sales by business line



Source: MailUp SpA

1H20 Sales by legal entity



Source: MailUp SpA

Stock multiples @ €5.65 Fair Value

	2020E	2021E
EV / SALES (x)	1.2	1.0
EV / EBITDA (x)	16.0	11.6
EV / EBIT (x)	nm	25.6
EV / CAP.EMP. (x)	5.8	6.2
OpFCF Yield (%)	2.8	5.8
P / E (x)	nm	40.9
P / BV (x)	4.7	4.2
Div. Yield. (%)	0.0	0.0

Source: Value Track

Key Financials

€mn (*)	2019A	2020E	2021E	2022E
Total Revenues	60.8	66.9	78.2	89.7
Chg. % YoY	51.2%	10.1%	16.8%	16.2%
EBITDA	4.8	5.0	6.7	8.0
EBITDA Margin (% of Rev. from Sales)	8.1%	7.6%	8.6%	8.9%
EBIT	1.8	1.6	3.0	4.1
EBIT Margin (% of Rev. from Sales)	3.1%	2.4%	3.9%	4.6%
Net Profit	1.2	1.0	2.1	2.8
Chg. % YoY	-7.3%	-11.2%	nm	34.1%
Adjusted Net Profit	1.8	1.0	2.1	2.8
Chg. % YoY	28.7%	-42.4%	nm	34.1%
Net Fin. Position	2.4	4.1	7.6	11.9
Net Fin. Pos. / EBITDA (x)	nm	nm	nm	nm
Сарех	-3.1	-3.1	-3.3	-3.6
OpFCF b.t.	2.2	2.3	4.4	5.6
OpFCF b.t. as % of EBITDA	46.5%	45.0%	66.5%	70.6%

Source: MailUp SpA (historical figures), Value Track (estimates)

Investment case

Strengths / Opportunities

- Full range of marketing technology services (SMS, email, email editor, CDP services, professional ones);
- Highly diversified customer base ranging from professional marketers to developers and to wholesalers both at a domestic and international level;
- Intense and effective R&D effort generating high-value opportunities.

Weaknesses / Risks

- Much smaller size if compared to Anglo-Saxons competitors;
- MarTech moves fast and MailUp group capability to keep up with the pace could be limited due to financial constraints.



Four messages from Q4 gross sales

Message # 1: Q4 Gross Sales in line with our (Net Revenue) estimates

Although there's an accounting difference between Gross Sales and Revenues that will be reported in the consolidated P&L, we view Q4 Gross Sales as substantially in line with our estimates calling for ca. ε 67mn Group Revenues 2020E. And if a different should arise, this would probably be due to Agile Telecom that we estimate at ca. ε 42mn, i.e. ca ε 1mn- ε 2mn higher than Gross Sales figure.

4Q19 4Q20 **FY19 FY20** y/y (%) y/y (%) MailUp SpA 4,541 4,212 -7.2% 15,829 15,768 -0.4% Acumbamail 374 1,657 32.5% 484 29.4% 1,251 Agile Telecom 9,981 10,354 3.7% 38,218 40,729 6.6% BEE 906 1,224 35.1% 2,932 4,038 37.7% Datatrics 780 713 -8.5% 2.268 2.941 29.7% Total 16,582 16,987 2.4% 60,498 65,132 7.7%

MailUp Group: 4Q and FY Gross Sales in 2019-20

Source: MailUp Group, Value Track Analysis

Message # 2: Heavy impact of Covid-19 outbreak on growth rates

Analyzing y/y and q/q growth rates recorded by MailUp Group in 2018-2020 period, we hint that the difference between pre-covid YoY growth rates and current ones stands at ca. 50 percentage points. Maybe the covid-19 outbreak is not the sole driver of such a trend, but it is undoubtedly the main one.

MailUp Group: Year on year (YoY) and Quarter on Quarter (QoQ) Gross Sales evolution since 1Q18



Source: MailUp Group, Value Track Analysis



Message # 3: Quarterly Gross Sales are at an all-time high

As already reported in our previous updates, MailUp Group grew a lot in recent years with total turnover moving from €9.5m in 2014 to €65.1mn (preliminary unaudited gross sales) in FY20.

Worthy to note, Q420 has set a new all-time high, fuelled by the increasing penetration of recurring sales (subscriptions) – representing ca. 31% of total sales (+15% on an annual basis), and by the steady geographic expansion with foreign sales at >50% of total.

By looking at the gross sales path across the last three years, it is clear how all business units have shown a steady and robust performance, in particular:

- Agile Telecom was the main growth driver (on an absolute scale), with quarterly gross sales almost doubled if compared to 1Q18;
- BEE has shown the highest growth rate, with quarterly gross sales moving from €240K in 1Q18 to €1.2mn as of 4Q20;
- Strong results were also achieved by Acumbamail, steadily increasing its market share in Spain, and by Datatrics, the Customer Data Platform acquired back at the end of 2018, with quarterly gross sales growing at sound pace across last years;
- Lower growth rate achieved by MailUp business unit, the more mature one.

(€mn)	1Q18	2Q18	3Q18	4Q18	1Q19	2Q19	3Q19	4Q19	1Q20	2Q20	3Q20	4Q20
MailUp SpA	3.5	3.6	2.8	4.0	4.0	4.0	3.3	4.5	4.2	3.9	3.5	4.2
Acumbamail	0.2	0.3	0.2	0.3	0.3	0.3	0.3	0.4	0.4	0.4	0.4	0.5
Agile Telecom	5.0	5.3	5.3	7.7	8.4	10.3	9.5	10.0	10.0	10.5	10.0	10.4
BEE	0.2	0.3	0.4	0.5	0.5	0.7	0.8	0.9	0.9	1.0	1.0	1.2
Datatrics					0.4	0.5	0.6	0.8	0.8	0.7	0.7	0.7
Aggregate	9.1	9.5	8.7	12.4	13.6	15.7	14.6	16.6	16.3	16.4	15.6	17.0

MailUp Group: 1Q18 - 4Q20 quarterly evolution of Gross Sales

Source: MailUp Group, Value Track Analysis

Message # 4: No time to rest

MailUp Group has recently released some insights on the actions to be pursued in 2021 to start back growing. In a nutshell:

- Agile Telecom. The focus should be on profitability and offer portfolio widening thanks to cPaaS subscription-based services;
- Acumbamail should keep developing its business with a very lean and efficient approach, as also highlighted by the good ratings collected by the newest product Gumbamail;
- **BEE.** BEEPro is reaching new all-time highs every month, and BEEPlugin is starting to recover after a challenging 2020. More, the Group expects that the new key hires in sales and marketing scheduled in 1Q will unlock a further acceleration by the end of the year;
- Datatrics. Go-to-market approach should turn towards a more scalable and self-provisioning one, relying on an enhanced infrastructure (Amazon AWB), and a reinforced management team, expected to be effective by 3Q21;
- MailUp. New growth strategies should take a few quarters to deploy their impact. Given the good signs coming from the Latam market, MailUp will invest more in developing that region and finding new exclusive partners to enter new markets.



2020E-22E estimates confirmed

Given the poor visibility on short-term outlook and the incoming next data point for the approval of full-year FY20 report (March 23rd), for the time being we are not changing our 2020E-22E estimates.

MailUp Group: P&L figures 2019A-22E

€mn	2019A	2020E	2021E	2022E
Net Revenue	59.3	66.2	77.2	89.7
Other Revenue	1.5	0.7	1.0	1.0
Total Revenues	60.8	66.9	78.2	90.7
COGS	-43.0	-46.4	-54.2	-63.0
Labour costs	-13.0	-15.5	-17.4	-19.7
EBITDA	4.8	5.0	6.7	8.0
EBITDA Margin (%)	8.1%	7.6%	8.6%	8.9%
EBIT	1.8	1.6	3.0	4.1
Pre-tax Profit	1.8	1.5	3.0	4.1
Taxes	-0.7	-0.5	-1.0	-1.3
Reported Net Profit	1.2	1.0	2.1	2.8

Source: MailUp (historical figures), Value Track (forecasts)

MailUp Group: Cash Flow figures 2019A-22E

€mn	2019A	2020E	2021E	2022E
EBITDA	4.8	5.0	6.7	8.0
Change in NWC	0.0	0.2	0.9	0.9
Сарех	-3.1	-3.1	-3.3	-3.6
Change in Provisions	0.5	0.2	0.2	0.4
Cash Taxes	-1.0	-0.5	-1.0	-1.3
OpFCF a.t.	1.3	1.8	3.5	4.3
Rou Assets (IFRS 16)	-4.6	0.0	0.0	0.0
Other (Incl. Fin. Inv.)	-0.7	0.0	0.0	0.0
Net Financial Charges	0.0	-0.1	0.0	0.0
Net Cash generated	-4.0	1.7	3.5	4.3
Net Fin. Position [i.e. Net Debt (-) Cash (+)]	2.4	4.1	7.6	11.9

Source: MailUp (historical figures), Value Track (forecasts)



DISCLAIMER

THIS DOCUMENT IS PREPARED BY VALUE TRACK S.R.L. THIS DOCUMENT IS BEING FURNISHED TO YOU SOLELY FOR YOUR INFORMATION ON A CONFIDENTIAL BASIS AND MAY NOT BE REPRODUCED, REDISTRIBUTED OR PASSED ON, IN WHOLE OR IN PART, TO ANY OTHER PERSON. IN PARTICULAR, NEITHER THIS DOCUMENT NOR ANY COPY THEREOF MAY BE TAKEN OR TRANSMITTED OR DISTRIBUTED, DIRECTLY OR INDIRECTLY, INTO CANADA OR JAPAN OR AUSTRALIA TO ANY RESIDENT THEREOF OR INTO THE UNITED STATES, ITS TERRITORIES OR POSSESSIONS. THE DISTRIBUTION OF THIS DOCUMENT IN OTHER JURISDICTIONS MAY BE RESTRICTED BY LAW AND PERSONS INTO WHOSE POSSESSION THIS DOCUMENT COMES SHOULD INFORM THEMSELVES ABOUT, AND OBSERVE, ANY SUCH RESTRICTION. ANY FAILURE TO COMPLY WITH THESE RESTRICTIONS MAY CONSTITUTE A VIOLATION OF THE LAWS OF ANY SUCH OTHER JURISDICTION. THIS DOCUMENT DOES NOT CONSTITUTE OR FORM PART OF, AND SHOULD NOT BE CONSTRUED AS, AN OFFER, INVITATION OR INDUCEMENT TO SUBSCRIBE FOR OR PURCHASE ANY SECURITIES, AND NEITHER THIS DOCUMENT NOR ANYTHING CONTAINED HEREIN SHALL FORM THE BASIS OF OR BE RELIED ON IN CONNECTION WITH OR ACT AS AN INVITATION OR INDUCEMENT TO ENTER INTO ANY CONTRACT OR COMMITMENT WHATSOEVER. THIS DOCUMENT HAS NOT BEEN PUBLISHED GENERALLY AND HAS ONLY BEEN MADE AVAILABLE TO INSTITUTIONAL INVESTORS. IN MAKING AN INVESTMENT DECISION, POTENTIAL INVESTORS MUST RELY ON THEIR OWN EXAMINATION OF THE COMPANY AND ITS GROUP INCLUDING THE MERITS AND RISKS INVOLVED. THIS DOCUMENT IS FOR DISTRIBUTION IN OR FROM THE UNITED KINGDOM ONLY TO PERSONS WHO: (I) HAVE PROFESSIONAL EXPERIENCE IN MATTERS RELATING TO INVESTMENTS FALLING WITHIN ARTICLE 19(5) OF THE FINANCIAL SERVICES AND MARKETS ACT 2000 (FINANCIAL PROMOTION) ORDER 2005 (AS AMENDED, THE "FINANCIAL PROMOTION ORDER"), (II) ARE PERSONS FALLING WITHIN ARTICLE 49(2)(A) TO (D) ("HIGH NET WORTH COMPANIES, UNINCORPORATED ASSOCIATIONS ETC.") OF THE FINANCIAL PROMOTION ORDER, (III) ARE OUTSIDE THE UNITED KINGDOM, OR (IV) ARE PERSONS TO WHOM AN INVITATION OR INDUCEMENT TO ENGAGE IN INVESTMENT ACTIVITY (WITHIN THE MEANING OF SECTION 21 OF THE FINANCIAL SERVICES AND MARKETS ACT 2000) IN CONNECTION WITH THE ISSUE OR SALE OF ANY SECURITIES MAY OTHERWISE LAWFULLY BE COMMUNICATED OR CAUSED TO BE COMMUNICATED (ALL SUCH PERSONS TOGETHER BEING REFERRED TO AS "RELEVANT PERSONS"). THIS DOCUMENT IS DIRECTED ONLY AT RELEVANT PERSONS AND MUST NOT BE ACTED ON OR RELIED ON BY PERSONS WHO ARE NOT RELEVANT PERSONS. ANY INVESTMENT OR INVESTMENT ACTIVITY TO WHICH THIS DOCUMENT RELATES IS AVAILABLE ONLY TO RELEVANT PERSONS AND WILL BE ENGAGED IN ONLY WITH RELEVANT PERSONS. IN ITALY THIS DOCUMENT IS BEING DISTRIBUTED ONLY TO, AND IS DIRECTED AT OUALIFIED INVESTORS WITHIN THE MEANING OF ARTICLE 100 OF LEGISLATIVE DECREE NO. 58 OF 24 FEBRUARY 1998, AS AMENDED, AND ARTICLE 34-TER, PARAGRAPH 1, LETTER B), OF CONSOB REGULATION ON ISSUERS NO. 11971 OF MAY 14, 1999, AS SUBSEQUENTLY AMENDED (THE "ISSUERS' REGULATION") PROVIDED THAT SUCH QUALIFIED INVESTORS WILL ACT IN THEIR CAPACITY AND NOT AS DEPOSITARIES OR NOMINEES FOR OTHER SHAREHOLDERS, SUCH AS PERSONS AUTHORISED AND REGULATED TO OPERATE IN FINANCIAL MARKETS, BOTH ITALIAN AND FOREIGN, I.E.: A) BANKS; B) INVESTMENT FIRMS; C) OTHER AUTHORISED AND REGULATED FINANCIAL INSTITUTIONS; D) INSURANCE COMPANIES; E) COLLECTIVE INVESTMENT UNDERTAKINGS AND MANAGEMENT COMPANIES FOR SUCH UNDERTAKINGS; F) PENSION FUNDS AND MANAGEMENT COMPANIES FOR SUCH FUNDS; G) DEALERS ACTING ON THEIR OWN ACCOUNT ON COMMODITIES AND COMMODITY-BASED DERIVATIVES; H) PERSONS DEALING EXCLUSIVELY ON THEIR OWN ACCOUNT ON FINANCIAL INSTRUMENTS MARKETS WITH INDIRECT MEMBERSHIP OF CLEARING AND SETTLEMENT SERVICES AND THE LOCAL COMPENSATORY AND GUARANTEE SYSTEM; I) OTHER INSTITUTIONAL INVESTORS; L) STOCKBROKERS; (2) LARGE COMPANIES WHICH AT INDIVIDUAL COMPANY LEVEL MEET AT LEAST TWO OF THE FOLLOWING REQUIREMENTS: — BALANCE SHEET TOTAL: 20,000,000 EURO, - NET REVENUES: 40,000,000 EURO, - OWN FUNDS: 2,000,000 EURO; (3) INSTITUTIONAL INVESTORS WHOSE MAIN ACTIVITY IS INVESTMENT IN FINANCIAL INSTRUMENTS, INCLUDING COMPANIES DEDICATED TO THE SECURITISATION OF ASSETS AND OTHER FINANCIAL TRANSACTIONS (ALL SUCH PERSONS TOGETHER BEING REFERRED TO AS "RELEVANT PERSONS"). ANY PERSON WHO IS NOT A RELEVANT PERSON SHOULD NOT ACT OR RELY ON THIS DOCUMENT OR ANY OF ITS CONTENTS. THIS DOCUMENT IS NOT ADDRESSED TO ANY MEMBER OF THE GENERAL PUBLIC IN ITALY. UNDER NO CIRCUMSTANCES SHOULD THIS DOCUMENT CIRCULATE AMONG, OR BE DISTRIBUTED IN ITALY TO (I) A MEMBER OF THE GENERAL PUBLIC, (II) INDIVIDUALS OR ENTITIES FALLING OUTSIDE THE DEFINITION OF "QUALIFIED INVESTORS" AS SPECIFIED ABOVE OR (III) DISTRIBUTION CHANNELS THROUGH WHICH INFORMATION IS OR IS LIKELY TO BECOME AVAILABLE TO A LARGE NUMBER OF PERSONS. THIS DOCUMENT IS BEING DISTRIBUTED TO AND IS DIRECTED ONLY AT PERSONS IN MEMBER STATES OF THE EUROPEAN ECONOMIC AREA ("EEA") WHO ARE "QUALIFIED INVESTORS" WITHIN THE MEANING OF ARTICLE 2(1)(E) OF THE PROSPECTUS DIRECTIVE (DIRECTIVE 2003/71/EC), ("QUALIFIED INVESTORS"). ANY PERSON IN THE EEA WHO RECEIVES THIS DOCUMENT WILL BE DEEMED TO HAVE REPRESENTED AND AGREED THAT IT IS A QUALIFIED INVESTOR. ANY SUCH RECIPIENT WILL ALSO BE DEEMED TO HAVE REPRESENTED AND AGREED THAT IT HAS NOT RECEIVED THIS DOCUMENT ON BEHALF OF PERSONS IN THE EEA OTHER THAN QUALIFIED INVESTORS OR PERSONS IN THE UK, ITALY AND OTHER MEMBER STATES (WHERE EQUIVALENT LEGISLATION EXISTS) FOR WHOM THE INVESTOR HAS AUTHORITY TO MAKE DECISIONS ON A WHOLLY DISCRETIONARY BASIS. THE COMPANY, VALUE TRACK S.R.L. AND THEIR AFFILIATES, AND OTHERS WILL RELY UPON THE TRUTH AND ACCURACY OF THE FOREGOING REPRESENTATIONS AND AGREEMENTS. ANY PERSON IN THE EEA WHO IS NOT A QUALIFIED INVESTOR SHOULD NOT ACT OR RELY ON THIS DOCUMENT OR ANY OF ITS CONTENTS. THE EXPRESSION "PROSPECTUS DIRECTIVE" MEANS DIRECTIVE 2003/71/EC (AND AMENDMENTS THERETO, INCLUDING THE 2010 PD AMENDING DIRECTIVE, TO THE EXTENT IMPLEMENTED IN THE RELEVANT MEMBER STATE), AND INCLUDES ANY RELEVANT IMPLEMENTING MEASURE IN THE RELEVANT MEMBER STATE AND THE EXPRESSION "2010 PD AMENDING DIRECTIVE" MEANS DIRECTIVE 2010/73/EU. MAILUP SPA (THE "COMPANY") IS A RESEARCH CLIENT OF VALUE TRACK S.R.L. HOWEVER ANY FORECASTS, OPINIONS AND EXPECTATIONS CONTAINED HEREIN ARE ENTIRELY THOSE OF VALUE TRACK S.R.L. AND ARE GIVEN AS PART OF ITS NORMAL RESEARCH ACTIVITY AND SHOULD NOT BE RELIED UPON AS HAVING BEEN AUTHORISED OR APPROVED BY ANY OTHER PERSON. VALUE TRACK S.R.L. HAS NO AUTHORITY WHATSOEVER TO MAKE ANY REPRESENTATION OR WARRANTY ON BEHALF OF THE COMPANY, ITS SHAREHOLDERS, ANY OF ITS ADVISORS, OR ANY OTHER PERSON IN CONNECTION THEREWITH. WHILE ALL REASONABLE CARE HAS BEEN TAKEN TO ENSURE THAT THE FACTS STATED HEREIN ARE ACCURATE AND THAT THE FORECASTS, OPINIONS AND EXPECTATIONS CONTAINED HEREIN ARE FAIR AND REASONABLE, VALUE TRACK S.R.L. HAS NOT VERIFIED THE CONTENTS HEREOF AND ACCORDINGLY NONE OF VALUE TRACK S.R.L., THE COMPANY, ITS SHAREHOLDERS, ANY ADVISORS TO THE COMPANY OR ITS SHAREHOLDERS OR ANY OTHER PERSON IN CONNECTION THEREWITH NOR ANY OF THEIR RESPECTIVE DIRECTORS, OFFICERS OR EMPLOYEES, SHALL BE IN ANY WAY RESPONSIBLE FOR THE CONTENTS HEREOF AND NO RELIANCE SHOULD BE PLACED ON THE ACCURACY, FAIRNESS, OR COMPLETENESS OF THE INFORMATION CONTAINED IN THIS DOCUMENT. NO PERSON ACCEPTS ANY LIABILITY WHATSOEVER FOR ANY LOSS HOWSOEVER ARISING FROM THE USE OF THIS DOCUMENT OR OF ITS CONTENTS OR OTHERWISE ARISING IN CONNECTION THEREWITH. TO THE EXTENT PERMITTED BY LAW AND BY REGULATIONS, VALUE TRACK S.R.L. (OR ITS OFFICERS, DIRECTORS OR EMPLOYEES) MAY HAVE A POSITION IN THE SECURITIES OF (OR OPTIONS, WARRANTS OR RIGHTS WITH RESPECT TO, OR INTEREST IN THE SHARES OR OTHER SECURITIES OF) THE COMPANY AND MAY MAKE A MARKET OR ACT AS A PRINCIPAL IN ANY TRANSACTIONS IN SUCH SECURITIES.

