Growens Sector: Marketing Technology

Stop loss on Datatrics

Growens is an integrated industrial group developing technologies for predictive marketing, mobile messaging and content creation, meant for organisations wishing to communicate effectively with their customers worldwide.

Datatrics disposal: Terms of the deal

Growens has just announced the signing of a binding agreement for the sale of 100% of the share capital of Datatrics to Squeezely BV (a subsidiary of marketing automation player Spotler group active in the Netherlands and United Kingdom), for a total €1.66mn consideration which will be paid in cash at closing, tentatively expected by the end of October 2023. The Transaction implies Growens waiving approximately €7mn of intercompany loans versus Datatrics.

Rationales of the deal

Datatrics was losing money and turnaround has proved difficult to be achieved. Main rationales for the deal are:

- Halting the loss stream of the Datatrics Business Unit;
- Carving out a subsidiary with limited potential for synergies after the Email Service Provider (ESP) sale;
- Focusing efforts, energy, and financial resources on Beefree, the Business Unit with the highest growth potential.

Impact on Growens financials

At Parent Company's P&L level the deal implies a ca. €9.7mn non-monetary capital loss mostly due to the waiver of the €7mn intercompany loan, and residually due to the difference between Datatrics carrying value and the agreed selling price. This capital loss is more than offset by the capital gain related to the recently finalized ESP business disposal. As far as the impact on the Group's Net Financial Position is concerned, we estimate some €1.3mn-€1.5mn impact net of transaction costs as Datatrics had almost entirely burnt the intercompany loans provided by the Parent Company.

What's next?

We expect the voluntary partial purchase offer on max 2.65mn Growens ordinary shares at €6.80 unitary price, (maximum €18mn total consideration) to take place between end of October and early November.

Once finalized the PTO the focus should get back on Beefree business development, either organic and via the acquisition of some kind of revenue accelerating asset. We do not rule out the disposal of Agile Telecom.

Fair value update

Taking into account the impact of the additional cash in, Growens' Sum-ofthe-Parts based fair value now stands at €7.05 per share (from €7.00).



Analysts

Marco Greco +39 02 80886654 marco.greco@value-track.com Luca Bernini luca.bernini@value-track.com

Fair Value (€)	7.05
Market Price (€)(*)	6.58
Market Cap. (€m)(*)	101.3

KEY FINANCIALS (€m)	2023PFE	2024E	2025E	
REVENUES	79.8	89.8	102.7	
EBITDA	1.1	1.4	2.1	
EBIT	-0.7	-0.4	0.1	
NET PROFIT	67.2	0.0	0.5	
EQUITY	74.8	74.8	75.2	
NET CASH POS.	51.7	48.3	46.7	
EPS ADJ. (€)	-0.04	0.00	0.03	
DPS (€)	0.00	0.00	0.00	
Source: Growens (historic	al figures).			

Value Track (2023PFE-25E estimates)

KEY FINANCIALS (€m)	2023PFE	2024E	2025E
EBITDA MARGIN (%)	1.4	1.6	2.1
EBIT MARGIN (%)	nm	nm	0.1
NET DEBT / EBITDA (x)	nm	nm	nm
NET DEBT / EQUITY (x)	nm	nm	nm
EV/SALES (x)(*)	0.7	0.6	0.5
EV/EBITDA (x)(*)	46.6	38.0	26.5
EV/EBIT (x).(*)	nm	nm	nm
P/E ADJ. (x)(*)	nm	nm	nm

Source: Growens (historical figures),

Value Track (2023PFE-25E estimates)

STOCK DATA	
FAIR VALUE (€)	7.05
MARKET PRICE (€)(*)	6.58
SHS. OUT. (m)	15.4
MARKET CAP. (€m)(*)	101.3
FREE FLOAT (%)	42.6
AVG20D VOL. (#)	29,110
RIC / BBG	GROW.MI / GROW IM
52 WK RANGE	3.71-6.68

Source: Stock Market Data

(*) Prices as of October 09th market open



Business Description

Growens is a leading cloud based digital marketing technology hub currently offering its solutions to several thousand customers worldwide, with a consolidated expertise on small to medium-sized enterprises.

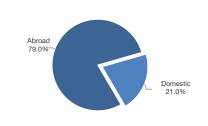
In greater detail, Growens is involved in the provisioning of mobile text messages (for both transactional and marketing purposes), email editing support, Predictive Marketing Customer Data Platform.

Shareholders Structure



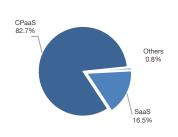
Source: Growens SpA

1H 2023 Revenues by geography



Source: Growens SpA

1H 2023 Revenues by business line



Source: Growens SpA

Stock multiples @ €7.05 Fair Value

	2023E	2024E
EV / SALES (x)	0.7	0.7
EV / EBITDA (x)	53.2	43.0
EV / EBIT (x)	nm	nm
EV / CAP.EMP. (x)	2.5	2.3
OpFCF Yield (%)	nm	nm
P / E (x)	nm	nm
P / BV (x)	1.5	1.5
Div. Yield. (%)	0.0	0.0

Source: Value Track

Key Financials

€mn	2023PFE	2024E	2025E
Total Revenues	79.8	89.8	102.7
Chg. % YoY	-22.8%	12.5%	14.5%
EBITDA	1.1	1.4	2.1
EBITDA Margin (%)	1.4%	1.6%	2.1%
EBIT	-0.7	-0.4	0.1
EBIT Margin (%)	-0.9%	-0.4%	0.1%
Net Profit	57.7	0.0	0.5
Chg. % YoY	nm	nm	nm
Adjusted Net Profit	-0.6	0.0	0.5
Chg. % YoY	-60.5%	-93.7%	nm
Net Fin. Position	51.7	48.3	46.7
Net Fin. Pos. / EBITDA (x)	nm	nm	nm
Capex	-4.0	-5.0	-5.0
OpFCF b.t.	-2.5	-2.3	-1.9
OpFCF b.t. as % of EBITDA	nm	nm	nm

Source: Growens SpA (historical figures), Value Track (estimates)

Investment case

Strengths / Opportunities

- Strong Net Cash Position as a result of the ESP business disposal;
- Highly diversified customer base ranging from professional marketers to developers and to wholesalers both at a domestic and international level;
- Intense and effective R&D effort generating high-value opportunities.

Weaknesses / Risks

- Much smaller size if compared to Anglo-Saxons competitors;
- MarTech moves fast and Growens capability to keep up with the pace could be limited.



2023E-25E Estimates

Here follow Growens' new 2023E-25E estimates taking into account the expected impact of Datatrics disposal.

Growens: P&L figures 2023E-25E

€mn	2023PFE	2024E	2025E
Group Revenues	79.8	89.8	102.7
COGS + Labour Costs	-78.7	-88.3	-100.6
EBITDA	1.1	1.4	2.1
EBITDA margin (%)	1.4%	1.6%	2.1%
Depreciation & Amortization	-1.8	-1.8	-2.0
EBIT	-0.7	-0.4	0.1
Net Fin.Income (charges)	-2.9	0.3	0.5
Extraordinary Items	62.0	0.0	0.0
Pre-tax Profit	58.4	-0.1	0.6
Тах	-0.7	0.0	-0.2
Net Profit	57.7	0.0	0.5

Source: Growens (historical figures), Value Track (forecasts)

Growens: Balance Sheet figures 2023E-25E

€mn	2023PFE	2024E	2025E
Net Working Capital	-5.0	-5.0	-5.5
Net Fixed Assets	29.9	33.3	36.3
Provisions	1.9	1.9	2.3
Total Capital Employed	23.1	26.5	28.5
Group Net Equity	74.8	74.8	75.2
Net Fin. Position [i.e. Net Debt (-) Cash (+)]	51.7	48.3	46.7

Source: Growens (historical figures), Value Track (forecasts)

Growens: Cash Flow figures 2023E-25E

€mn	2023PFE	2024E	2025E
Reported EBITDA	1.1	1.4	2.1
Change in NWC / Provisions	0.4	1.3	1.0
Сарех	-4.0	-5.0	-5.0
Cash Taxes	0.3	0.0	-0.2
Other (Incl. Fin. Charges, Fin. Inv. / Disposal)	53.8	-1.2	0.5
Net Cash generated	51.6	-3.4	-1.6

Source: Growens (historical figures), Value Track (forecasts)



Valuation

Our Sum-of-the-Parts based fair value moves to €7.05 per share (from €7.00), built as follows:

- Agile Telecom valued at average of 0.5x EV/Sales and 10x EV/EBITDA 2023E;
- Beefree valued at 4x EV/ARR;
- ◆ €1.2mn holding costs (post ESP disposal), capitalized at ca. 8.5%;
- ◆ €18mn cash to be devoted at the PTO taken at face value;
- Ca. €51.3mn-€51.5mn mn residual Net Cash post ESP disposal valued at ca. 20x P/E, assuming that for the time being it will be invested at 2.6% yield net of tax (3.5% gross) thus generating some €1.3mn annual positive impact on group's bottom line.

Growens: Sum-of-the-Parts valuation

Company	Stake (%)	EV (€mn)	Valuation Method
Agile Telecom	100%	33.8	0.5x EV/Sales '23 - 10.0x EV/EBITDA '23
BEE	95.2%	39.6	4.0x EV/ARR (Annual Recurring Revenue)
Datatrics	100%	0.0	Written off
Holding costs		-10.0	
PTO cash at face value		18.0	
Residual Net Cash Position at 20.0x P/E		26.7	
Net Asset Value (€mn)		108.1	
Fair equity value per share (€ p.s.)(*)		7.05	

Source: Value Track Analysis (*) Calculated on outstanding shares net of 62.5k treasury ones



Appendix: Beefree at a glance

Growens has recently announced that more than €15mn will be devoted to organic growth in the next three years, and we expect to see an allocation of resources strongly tilted towards Beefree, with heavy marketing investments to support the business growth.

At the same time, the company has stated that M&A will be part of Beefree growth strategy. Indeed, the amount of proceeds recently cashed in makes it possible to look beyond Europe and assume acquisitions even at US multiples.

2014-23: From zero to \$11mn ARR

Back in 2014, Growens initiated its "*mission to revolutionize email creation*" with a powerful and intuitive tool initially named BEE, an abbreviation for "Best Email Editor". Then in 2015, BEE Plugin was introduced, an embeddable email editor designed for SaaS applications.

After 6 years from the official launch in 2017, the software has evolved from being solely an email editor to a **comprehensive design suite with AI capabilities and advanced features** and the related Business Unit has consistently demonstrated remarkable growth and has become the primary focus of the Group's strategy due to its game-changing potential.

Since the launch date, BEE has kept always growing its users / clients base and as of today accounts for ca. 350k users per month, thus being by far the #1 player worldwide in this segment by market presence and among the top three by customers satisfaction, according to users' reviews.

Beefree: Business Unit Highlights

Company

- MailUp spin-off in 2017
- Business team and IP in USA + tech team in Italy
- 9,000+ Clients, from freelancers to large corporations, 50% in North America
- Ca. 1m free users
- 70+ employees

Source: Growens

Competition

- #1 player worldwide
- Few players, mainly startups and Beefree followers
- Upmarket: companies focused on enterprise clients: Stensul, Knak

Strategy

- Growth: to become the world leading standard for email and landing page creation
- Leverage the free version to expand globally and a new enterprise offering to maximize the value creation
- KPIs
- ARR: \$11m (+24%)
- Net Rev. Retention: 107%LTV Beefree: \$807
- LTV Beefree SDK: \$68,371
- Payback period: 15 months
 NPS: 56
- NI 5. 50
- Recurring revenues: 99%
- EBITDA: 3%
- Gross Margin: 79%

Worthy to note, in these years BEE has almost always adhered to the "efficiency rule of 40%," achieving double-digit growth rates while almost always maintaining positive operating profitability even in the face of rising investments in research and development and sales and marketing activities.

BEE: Quarterly evolution of gross revenues

	1H18	2H18	1H19	2H19	1H20	2H20	1H21	2H21	1H22	2H22	1H23
Revenues (€mn)	0.43	0.77	1.07	1.53	1.83	2.09	2.38	3.21	3.98	4.90	4.79
Growth YoY (%)	n.a.	n.a.	224%	43%	71%	36%	30%	54%	67%	53%	20%
EBITDA (€mn)	0.10	0.30	0.32	0.43	0.09	0.39	0.14	0.18	0.39	-0.19	0.12
EBITDA Margin (%)	17%	36%	27%	25%	5%	19%	6%	6%	10%	-4%	3%

Source: Growens, Value Track Analysis

VALUETRACK

2023: From BEE to Beefree

Recently BEE was subject to:

- A business model upgrade, that emphasizes a commitment to providing users with a design experience free of technical constraints and pricing complexities;
- A related **rebranding**, that aligns with the company's: 1) commitment to providing accessible solutions through a freemium model; 2) vision to become the standard for no-code design across businesses.

As a result, the product names, BEE Pro and BEE Plugin, have evolved to Beefree and Beefree SDK, respectively, and were showcased at premier conferences, SaaStr Annual and HubSpot's Inbound, from September 6 to 8, 2023.

#1 From BEE to Beefree

BEE, a pioneer in no-code email creation tools, has officially rebranded as Beefree.

The transition reflects the software's expansion beyond email editing, integrating advanced AI features and collaboration tools, serving over 350,000 users across 120 countries, including industry giants like Amazon, Google, and Disney.

Beefree's user-friendly builders are accessible directly on beefree.io, used by 40,000+ monthly users, and integrated into 600+ SaaS applications via the Beefree SDK.

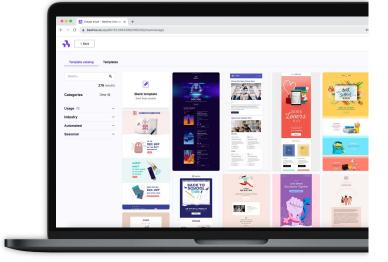
Beefree

Beefree

For Email Designers

- 1,500+ templates thanks to a great designer community
- Advanced Co-editing and collaboration features
- Integrated with the main marketing platforms
- Free editor (also a Gmail extension) generates product-led growth
- 1m free users; 9,000+ clients
- Beefree Enterprise: comprehensive contracts





Source: Growens



#2 From BEE Plugin to Beefree SDK

As BEE becomes Beefree, BEE Plugin has also transitioned to become Beefree SDK.

This change reflects the expanded functionalities and integration capabilities of this software development kit.

Beefree SDK offers a comprehensive content creation toolkit, including landing page builders, popup builders, a file manager, and more. It seamlessly integrates into existing platforms, streamlining content design processes.

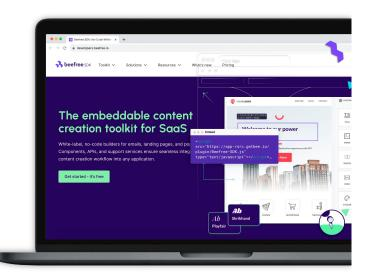
This evolution should benefit the developers with a reduced workload, accelerated time to market and great user experience.

Beefree SDK

Beefree SDK

Embeddable editor for SaaS applications

- A completely customizable editor
- Easy «Make vs Buy» pitch: companies save money and time by embedding Beefree vs. building their own drag-n-drop editor
- Clear advantages:
 - ✓ Fast deployment (<30 days) and easy integration</p>
 - Low maintenance costs
 - Reliable technology that scales automatically
 - Fully customizable and seamlessly embeddable
 - Hosted on AWS, 99.5% uptime, ISO 27001 certified for added reliability and security



Source: Growens



Appendix 2: Recap on recent corporate events

ESP Business Disposal

Back as of February 2023, Growens has announced the signing of a binding agreement for the disposal of the "Email Service Provider" business to TeamSystem.

The deal's perimeter involved the following business units: MailUp+Contactlab, Acumbamail, MailUp Nordics+Globase.

The transaction resulted in a **new Group perimeter**, consisting of Beefree, Agile Telecom and Datatrics. The massive amount of proceeds generated from the deal (which approaches the most recent market capitalization of the entire Group) represents a game-changing event for the company and open the way to new strategies.

The updated purchase price of **€76.7mn** (vs. previous €70mn), results in deal multiples of ca. 2.9x EV/Sales and ca. 24.2x EV/EBITDA for the FY22.

Voluntary Partial Tender Offer

Back as of July, the Board of Directors announced a voluntary partial purchase offer on Growens ordinary shares at a price of **€6.80 per share**, for a maximum total consideration of **€18mn**.

The offer regards max 2,647,058 shares i.e. approximately 17.2% of the total issued ordinary shares.

The PTO has been recently approved by the AGM. We expect the subscription period to be scheduled between end of October and early November.

Noteworthy, the company has announced that it will not cancel the shares bought back, but it will use them for M&A deals.



Growens: Shareholder Structure actual (lhs) and expected (rhs,*)

Source: Growens, (*) under the assumption that all the shares acquired would be sourced from the publicly traded free float.



DISCLAIMER

THIS DOCUMENT IS PREPARED BY VALUE TRACK S.R.L. THIS DOCUMENT IS BEING FURNISHED TO YOU SOLELY FOR YOUR INFORMATION ON A CONFIDENTIAL BASIS AND MAY NOT BE REPRODUCED, REDISTRIBUTED OR PASSED ON, IN WHOLE OR IN PART, TO ANY OTHER PERSON. IN PARTICULAR, NEITHER THIS DOCUMENT NOR ANY COPY THEREOF MAY BE TAKEN OR TRANSMITTED OR DISTRIBUTED, DIRECTLY OR INDIRECTLY, INTO CANADA OR JAPAN OR AUSTRALIA TO ANY RESIDENT THEREOF OR INTO THE UNITED STATES, ITS TERRITORIES OR POSSESSIONS. THE DISTRIBUTION OF THIS DOCUMENT IN OTHER JURISDICTIONS MAY BE RESTRICTED BY LAW AND PERSONS INTO WHOSE POSSESSION THIS DOCUMENT COMES SHOULD INFORM THEMSELVES ABOUT, AND OBSERVE, ANY SUCH RESTRICTION. ANY FAILURE TO COMPLY WITH THESE RESTRICTIONS MAY CONSTITUTE A VIOLATION OF THE LAWS OF ANY SUCH OTHER JURISDICTION. THIS DOCUMENT DOES NOT CONSTITUTE OR FORM PART OF, AND SHOULD NOT BE CONSTRUED AS, AN OFFER, INVITATION OR INDUCEMENT TO SUBSCRIBE FOR OR PURCHASE ANY SECURITIES, AND NEITHER THIS DOCUMENT NOR ANYTHING CONTAINED HEREIN SHALL FORM THE BASIS OF OR BE RELIED ON IN CONNECTION WITH OR ACT AS AN INVITATION OR INDUCEMENT TO ENTER INTO ANY CONTRACT OR COMMITMENT WHATSOEVER. THIS DOCUMENT HAS NOT BEEN PUBLISHED GENERALLY AND HAS ONLY BEEN MADE AVAILABLE TO INSTITUTIONAL INVESTORS. IN MAKING AN INVESTMENT DECISION, POTENTIAL INVESTORS MUST RELY ON THEIR OWN EXAMINATION OF THE COMPANY AND ITS GROUP INCLUDING THE MERITS AND RISKS INVOLVED. THIS DOCUMENT IS FOR DISTRIBUTION IN OR FROM THE UNITED KINGDOM ONLY TO PERSONS WHO: (I) HAVE PROFESSIONAL EXPERIENCE IN MATTERS RELATING TO INVESTMENTS FALLING WITHIN ARTICLE 19(5) OF THE FINANCIAL SERVICES AND MARKETS ACT 2000 (FINANCIAL PROMOTION) ORDER 2005 (AS AMENDED, THE "FINANCIAL PROMOTION ORDER"), (II) ARE PERSONS FALLING WITHIN ARTICLE 49(2)(A) TO (D) ("HIGH NET WORTH COMPANIES, UNINCORPORATED ASSOCIATIONS ETC.") OF THE FINANCIAL PROMOTION ORDER, (III) ARE OUTSIDE THE UNITED KINGDOM, OR (IV) ARE PERSONS TO WHOM AN INVITATION OR INDUCEMENT TO ENGAGE IN INVESTMENT ACTIVITY (WITHIN THE MEANING OF SECTION 21 OF THE FINANCIAL SERVICES AND MARKETS ACT 2000) IN CONNECTION WITH THE ISSUE OR SALE OF ANY SECURITIES MAY OTHERWISE LAWFULLY BE COMMUNICATED OR CAUSED TO BE COMMUNICATED (ALL SUCH PERSONS TOGETHER BEING REFERRED TO AS "RELEVANT PERSONS"). THIS DOCUMENT IS DIRECTED ONLY AT RELEVANT PERSONS AND MUST NOT BE ACTED ON OR RELIED ON BY PERSONS WHO ARE NOT RELEVANT PERSONS. ANY INVESTMENT OR INVESTMENT ACTIVITY TO WHICH THIS DOCUMENT RELATES IS AVAILABLE ONLY TO RELEVANT PERSONS AND WILL BE ENGAGED IN ONLY WITH RELEVANT PERSONS. IN ITALY THIS DOCUMENT IS BEING DISTRIBUTED ONLY TO, AND IS DIRECTED AT QUALIFIED INVESTORS WITHIN THE MEANING OF ARTICLE 100 OF LEGISLATIVE DECREE NO. 58 OF 24 FEBRUARY 1998, AS AMENDED, AND ARTICLE 34-TER, PARAGRAPH 1, LETTER B), OF CONSOB REGULATION ON ISSUERS NO. 11971 OF MAY 14, 1999, AS SUBSEQUENTLY AMENDED (THE "ISSUERS' REGULATION") PROVIDED THAT SUCH QUALIFIED INVESTORS WILL ACT IN THEIR CAPACITY AND NOT AS DEPOSITARIES OR NOMINEES FOR OTHER SHAREHOLDERS, SUCH AS PERSONS AUTHORISED AND REGULATED TO OPERATE IN FINANCIAL MARKETS, BOTH ITALIAN AND FOREIGN, I.E.: A) BANKS; B) INVESTMENT FIRMS; C) OTHER AUTHORISED AND REGULATED FINANCIAL INSTITUTIONS; D) INSURANCE COMPANIES; E) COLLECTIVE INVESTMENT UNDERTAKINGS AND MANAGEMENT COMPANIES FOR SUCH UNDERTAKINGS; F) PENSION FUNDS AND MANAGEMENT COMPANIES FOR SUCH FUNDS; G) DEALERS ACTING ON THEIR OWN ACCOUNT ON COMMODITIES AND COMMODITY-BASED DERIVATIVES; H) PERSONS DEALING EXCLUSIVELY ON THEIR OWN ACCOUNT ON FINANCIAL INSTRUMENTS MARKETS WITH INDIRECT MEMBERSHIP OF CLEARING AND SETTLEMENT SERVICES AND THE LOCAL COMPENSATORY AND GUARANTEE SYSTEM; I) OTHER INSTITUTIONAL INVESTORS; L) STOCKBROKERS; (2) LARGE COMPANIES WHICH AT INDIVIDUAL COMPANY LEVEL MEET AT LEAST TWO OF THE FOLLOWING REQUIREMENTS: - BALANCE SHEET TOTAL: 20,000,000 EURO, - NET REVENUES: 40,000,000 EURO, - OWN FUNDS: 2,000,000 EURO; (3) INSTITUTIONAL INVESTORS WHOSE MAIN ACTIVITY IS INVESTMENT IN FINANCIAL INSTRUMENTS, INCLUDING COMPANIES DEDICATED TO THE SECURITISATION OF ASSETS AND OTHER FINANCIAL TRANSACTIONS (ALL SUCH PERSONS TOGETHER BEING REFERRED TO AS "RELEVANT PERSONS"). ANY PERSON WHO IS NOT A RELEVANT PERSON SHOULD NOT ACT OR RELY ON THIS DOCUMENT OR ANY OF ITS CONTENTS. THIS DOCUMENT IS NOT ADDRESSED TO ANY MEMBER OF THE GENERAL PUBLIC IN ITALY. UNDER NO CIRCUMSTANCES SHOULD THIS DOCUMENT CIRCULATE AMONG, OR BE DISTRIBUTED IN ITALY TO (I) A MEMBER OF THE GENERAL PUBLIC, (II) INDIVIDUALS OR ENTITIES FALLING OUTSIDE THE DEFINITION OF "QUALIFIED INVESTORS" AS SPECIFIED ABOVE OR (III) DISTRIBUTION CHANNELS THROUGH WHICH INFORMATION IS OR IS LIKELY TO BECOME AVAILABLE TO A LARGE NUMBER OF PERSONS. THIS DOCUMENT IS BEING DISTRIBUTED TO AND IS DIRECTED ONLY AT PERSONS IN MEMBER STATES OF THE EUROPEAN ECONOMIC AREA ("EEA") WHO ARE "QUALIFIED INVESTORS" WITHIN THE MEANING OF ARTICLE 2(1)(E) OF THE PROSPECTUS DIRECTIVE (DIRECTIVE 2003/71/EC), ("QUALIFIED INVESTORS"). ANY PERSON IN THE EEA WHO RECEIVES THIS DOCUMENT WILL BE DEEMED TO HAVE REPRESENTED AND AGREED THAT IT IS A QUALIFIED INVESTOR. ANY SUCH RECIPIENT WILL ALSO BE DEEMED TO HAVE REPRESENTED AND AGREED THAT IT HAS NOT RECEIVED THIS DOCUMENT ON BEHALF OF PERSONS IN THE EEA OTHER THAN OUALIFIED INVESTORS OR PERSONS IN THE UK, ITALY AND OTHER MEMBER STATES (WHERE EQUIVALENT LEGISLATION EXISTS) FOR WHOM THE INVESTOR HAS AUTHORITY TO MAKE DECISIONS ON A WHOLLY DISCRETIONARY BASIS. THE COMPANY, VALUE TRACK S.R.L. AND THEIR AFFILIATES, AND OTHERS WILL RELY UPON THE TRUTH AND ACCURACY OF THE FOREGOING REPRESENTATIONS AND AGREEMENTS. ANY PERSON IN THE EEA WHO IS NOT A QUALIFIED INVESTOR SHOULD NOT ACT OR RELY ON THIS DOCUMENT OR ANY OF ITS CONTENTS. THE EXPRESSION "PROSPECTUS DIRECTIVE" MEANS DIRECTIVE 2003/71/EC (AND AMENDMENTS THERETO, INCLUDING THE 2010 PD AMENDING DIRECTIVE, TO THE EXTENT IMPLEMENTED IN THE RELEVANT MEMBER STATE), AND INCLUDES ANY RELEVANT IMPLEMENTING MEASURE IN THE RELEVANT MEMBER STATE AND THE EXPRESSION "2010 PD AMENDING DIRECTIVE" MEANS DIRECTIVE 2010/73/EU. GROWENS SPA (THE "COMPANY") IS A RESEARCH CLIENT OF VALUE TRACK S.R.L. HOWEVER ANY FORECASTS, OPINIONS AND EXPECTATIONS CONTAINED HEREIN ARE ENTIRELY THOSE OF VALUE TRACK S.R.L. AND ARE GIVEN AS PART OF ITS NORMAL RESEARCH ACTIVITY AND SHOULD NOT BE RELIED UPON AS HAVING BEEN AUTHORISED OR APPROVED BY ANY OTHER PERSON. VALUE TRACK S.R.L. HAS NO AUTHORITY WHATSOEVER TO MAKE ANY REPRESENTATION OR WARRANTY ON BEHALF OF THE COMPANY, ITS SHAREHOLDERS, ANY OF ITS ADVISORS, OR ANY OTHER PERSON IN CONNECTION THEREWITH. WHILE ALL REASONABLE CARE HAS BEEN TAKEN TO ENSURE THAT THE FACTS STATED HEREIN ARE ACCURATE AND THAT THE FORECASTS, OPINIONS AND EXPECTATIONS CONTAINED HEREIN ARE FAIR AND REASONABLE, VALUE TRACK S.R.L. HAS NOT VERIFIED THE CONTENTS HEREOF AND ACCORDINGLY NONE OF VALUE TRACK S.R.L., THE COMPANY, ITS SHAREHOLDERS, ANY ADVISORS TO THE COMPANY OR ITS SHAREHOLDERS OR ANY OTHER PERSON IN CONNECTION THEREWITH NOR ANY OF THEIR RESPECTIVE DIRECTORS, OFFICERS OR EMPLOYEES, SHALL BE IN ANY WAY RESPONSIBLE FOR THE CONTENTS HEREOF AND NO RELIANCE SHOULD BE PLACED ON THE ACCURACY, FAIRNESS, OR COMPLETENESS OF THE INFORMATION CONTAINED IN THIS DOCUMENT. NO PERSON ACCEPTS ANY LIABILITY WHATSOEVER FOR ANY LOSS HOWSOEVER ARISING FROM THE USE OF THIS DOCUMENT OR OF ITS CONTENTS OR OTHERWISE ARISING IN CONNECTION THEREWITH. TO THE EXTENT PERMITTED BY LAW AND BY REGULATIONS, VALUE TRACK S.R.L. (OR ITS OFFICERS, DIRECTORS OR EMPLOYEES) MAY HAVE A POSITION IN THE SECURITIES OF (OR OPTIONS, WARRANTS OR RIGHTS WITH RESPECT TO, OR INTEREST IN THE SHARES OR OTHER SECURITIES OF) THE COMPANY AND MAY MAKE A MARKET OR ACT AS A PRINCIPAL IN ANY TRANSACTIONS IN SUCH SECURITIES.

